

Managing iOS Devices







Andrew Wellington

Division of Information
The Australian National University





About Me

- Mac OS X Systems Administrator
- Division of Information (Central IT)
- Mostly manage servers (about 50 servers)
 - File services
 - Lab management
 - Lecture recording
 - Collaboration (Wiki)
 - Miscellaneous other services





Overview

- What is the problem
- What can we do about it
- What should we do about it
- What tools can help us solve the problem



State of Mobile Devices

- Many universities have previously been managing Blackberry or Windows Mobile style devices
- Most have explosive growth in iOS devices for both staff and students
- Significant numbers of iOS devices are personally owned
- Want to be able to manage some aspects of device without onerous restrictions on <u>user</u>





What are we concerned about

Data Security

- iOS sandboxes data between apps
- Potentially sensitive data can still be shared in various ways
 - Screenshot of application
 - Saving information to photo roll, address book or other iOS services
 - App supports saving to external services (eg, Dropbox)
- iTunes device backups can be encrypted





What are we concerned about

Network Security

- iOS devices can be connected to a variety of network environments
 - Trusted WiFi (University, secured home network)
 - Untrusted WiFi (hotels, McDonald's, etc)
 - Carrier 3G, EDGE or GPRS network
 - Virtual Private Networks (VPN)
- Can move between networks while operation is in progress
- Each service may have different requirements for security





What are we concerned about

Device Loss or Theft

- Highly portable devices lead to significantly increased risk of theft or loss
- Possible countermeasures:
 - Encrypt contents of device
 - Require passcode for access to device
 - Able to perform remote wipe
- Backups of the data on the device





- A number of methods can be used for iOS management
 - End-User Self Managed
 - Enterprise Configuration Profile Administered
 - Mobile Device Management (MDM) Administered





End-User Self-Managed

• The user or support staff manually configure the device

Advantages	Disadvantages
 End user choice and customisation Opt-in use of each service Limited IT overheads for initial deployment Well suited to personally owned devices with few services 	 No way to enforce security policies Complex configuration for some services Variation in end-user skills and knowledge Increased support complexity through variations in configuration





Enterprise Configuration Profile Managed

Configured once with a "Configuration Profile"

Advantages	Disadvantages
 Automatic device configuration Security and device policy enforcement Extra settings and policies not in the GUI Tighter security and policy compliance Less effort for initial configuration of each device Ability to remote wipe device with Exchange ActiveSync if you auto-configure an Exchange account 	 Requires manual installation on each device Password based accounts still require password entry on first use Difficult to change configuration after initial deployment





Mobile Device Management (MDM) Administered

- Once enrolled a server can push configuration profile changes to the device
- Server can also query device for configuration information

Advantages	Disadvantages
 Everything a configuration profile can do Ability to reconfigure device over the air Ability to remotely reset and clear device passcodes Ability to remotely wipe device without Exchange accounts MDM service available in Mac OS X Lion 	 Requires an MDM server configured and running Requires Apple iOS Enterprise account Password based accounts still require password entry on initial use Some MDM vendors charge high fees





Existing Self Sufficient Users

- Many users will have configured at least some services themselves
- We still want to apply some restrictions
- Many users own their own devices
- How do we get these users to join our managed setup





Managing Personal Devices





XWII

Configuration Profiles

XML plist format

```
<?xml version="1.0" encoding="UTF-8"?>
<!DOCTYPE plist PUBLIC "-//Apple//DTD PLIST 1.0//EN" "http://</pre>
www.apple.com/DTDs/PropertyList-1.0.dtd">
<plist version="1.0">
<dict>
  <key>PayloadContent</key>
     <array>
      <dict>
          <key>PayloadDescription
          <string>Configures your iPhone for Xworld
               services</string>
          <key>PayloadDisplayName</key>
          <string>Configuration Profile</string>
          <key>PayloadIdentifier</key>
          <string>com.example.profile</string>
            <key>PayloadOrganization
            <string>X World</string>
            [\ldots]
```







Configuration Profiles

- XML plist format
- Contains one or more payloads
 - Mail, Exchange, CalDAV, CardDAV accounts etc
 - Certificates, VPN settings, etc
 - Passcode requirements
 - Security restrictions
- Created with a variety of tools
 - iPhone Configuration Utility
 - Lion Profile Server
 - Custom server







Demo

iPhone Configuration Utility





Supported Management Properties

Accounts and Settings	Restrictions	Policies
 Exchange ActiveSync IMAP / POP Email VPN WiFi LDAP CalDAV Subscribed Calendars Certificates and Identities Web Clips APN Settings 	 Access to iTunes Music Store Access to explicit media in iTunes Store Use of Safari and security preferences Use of YouTube Use of App Store and in-app purchase Installing Apps Ability to screen capture Automatic sync while roaming Use of voice dialing Enforce encrypted iTunes backup Use of the camera 	 Require passcode Allow simple passcode value Require alphanumeric passcode value Passcode length Number of complex characters in passcode Maximum passcode age Time before auto-lock Number of unique passcodes before reuse Grace period for device lock Number of failed attempted before wipe Allow Configuration Profile removal by user Configuration Profile removal passcode





- User logs in to a web portal
- Deliver a configuration profile for device
- SCEP creates a certificate for the device





How it works





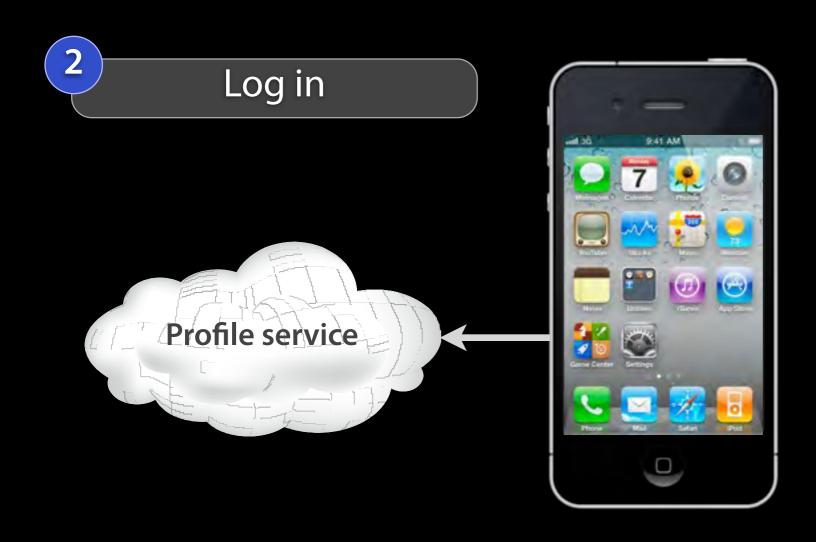
How it works





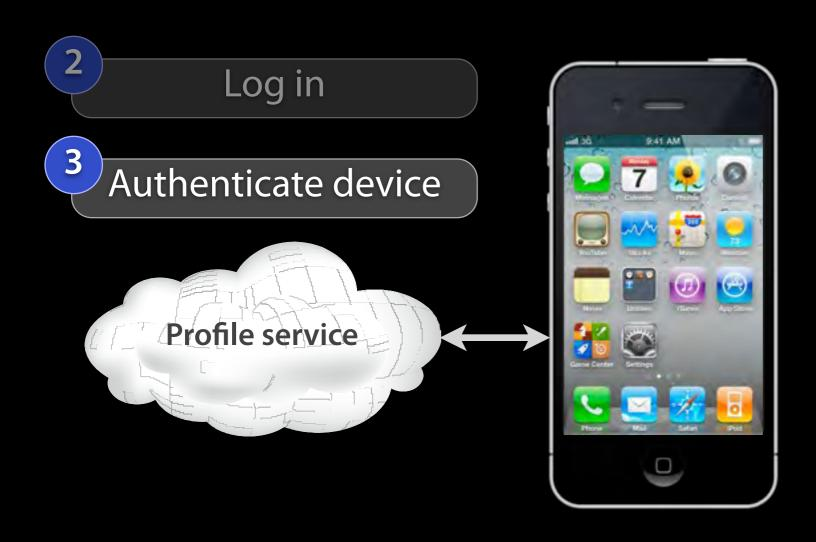


How it works





How it works





How it works

- Log in
- Authenticate device







How it works

1 Enter URL in Safari

- Log in
- 3 Authenticate device



Make encrypted device profile



4 Enrol device (SCEP)





How it works







How it works

1 Enter URL in Safari





XWII

- Manage iOS devices transparently over the air
- Send configuration changes on demand
- Works with any network connection (WiFi, 3G, etc)
- Connection must allow HTTPS and APNS connections
 - Ensure you have a **real** SSL certificate





Remote Commands

- Install or remove configuration profiles
- Install or remove provisioning profiles
- Lock device
- Remove passcode
- Remote wipe





MDM Capabilities

Device Information	Network Information	Compliance	Applications	Management
 Unique device identifier (UDID) Device name iOS build and version Model name and number Serial number Capacity and space available IMEI Modem firmware 	 ICCID (SIM) Bluetooth MAC address Wi-Fi MAC address Current carrier network Carrier settings version Phone number Data roaming setting 	 Configuration profiles available Certificates installed and expiry dates List of all restrictions enforced Hardware encryption capability Passcode present 	version, size, App	 Remote wipe Remote lock Clear passcode Update configuration Update provisioning profiles





How it works

OTA Enrolment





How it works

OTA Enrolment

Create MDM Profile









How it works

Install MDM Profile

OTA Enrolment

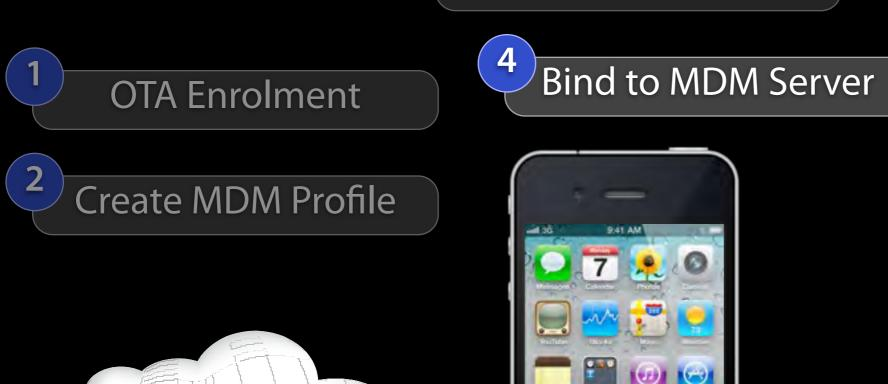




How it works

MDM Service

Install MDM Profile







How it works

Install MDM Profile

OTA Enrolment

- Bind to MDM Server
- 2 Create MDM Profile



Apple Push
Notification Service

Send Push Notification



How it works

Install MDM Profile

OTA Enrolment

Bind to MDM Server

2 Create MDM Profile



Weight of Colored Provide Prov



Send Push Notification

Connect to MDM
Server (HTTPS)





Mobile Device Management

How it works

Install MDM Profile

OTA Enrolment

Bind to MDM Server

Create MDM Profile



Run commands





Send Push Notification

Connect to MDM
Server (HTTPS)





Demo

Mobile Device Management



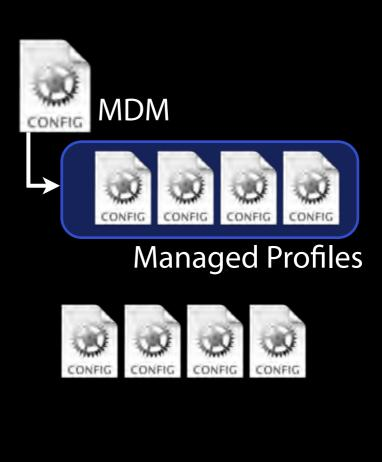


Mobile Device Management

How Profiles Work

- The top level "MDM" profile is the parent of child profiles
- The top level profile can be removed by user at any time, but removes all child profiles









Mobile Device Management

How Profiles Work

- MDM server can query information about all profiles
- Can only remove or replace profiles that are children of the MDM root profile
- Individual child profiles can be locked to disallow user removal without removing the parent profile





Internal App Distribution

- You will need an "Enterprise" iOS Developer account
- Use a configuration profile to install a web clip linking to a website that provides your own "app catalogue"
- Install a provisioning profile allowing your app to run
- Package applications using Xcode into an IPA with manifest
- User can install applications from the app catalogue
- Not available for App Store apps





Mac OS X Lion Profile Server

- Provides a web interface to push configuration profiles to devices using the Apple Push Notification Service (APNS)
- Self service interface for users to lock, reset passcode and wipe devices they registered
- Can apply settings to devices based on user, group user is a member of, device or device groups
- Low cost, high functionality option





Casper

- Can integrate with Macs, PCs and iOS
- Android coming soon
- Provides built in support for app distribution
- Supports invitations via SMS and email
- Cost can be variable depending on modules purchased





AirWatch

- Supports management of iOS, Android, Blackberry, Windows Mobile, Symbian
- Can be deployed locally or via software as a service
- Provides its own API to integrate your own custom software
- Could be a bit expensive
- Can transfer from software as a service to locally hosted





Equinix Tarmac

- All the usual MDM support
- Designed for iOS specifically
- Licensing on a per-device basis
- Deploys on Mac or Windows based server





Lots more

• There's a lot of 3rd party software available:

http://www.apple.com/iphone/business/integration/mdm/











































What approach to use

iPhone Configuration Utility

- Small workgroup
- Up to about 20 devices
- Little change in services offered
- Manual handling of each device is OK







What approach to use

Configuration Profiles

- Simple setup
- Support many devices
- Little change in services or configuration offered
- No support for querying device information

- Store your configuration profiles on a webserver of your choice
- Potentially write custom web app to select correct config profile









What approach to use

MDM Service

- Flexible setup
- Support many devices
- Future changes to services supported
- Query devices and know their current status







Q&A

Andrew Wellington

Mac OS X Systems Administrator Systems and Desktop Services Division of Information The Australian National University

E: andrew.wellington@anu.edu.au





